


# **B&E Fence & Construction**





The increased structural strength of this rail reduces sagging, premature failure, and damage from wind.



GATE FRAME: Vinyl gates have always been an area of product failure within the vinyl fence industry. All of our gates are manufactured using our patented 3 1/2" x 3 1/2" gate master frame. Its double walled feature enables hardware screws to penetrate two layers of the frame, as well as doubling the welding surface. This makes for stonger connections and reducing screws from pulling out. This gate master design is structurally stronger than that of our competitor's hollow or narrow gate frames. Bottom Line: Our gates last longer!

**GATE STOP:** This positive stop, at ented by Interstate, is an additional piece of gate hardward that you will only find in our system. This stop is an insurance policy for all gates as it absorbs the violent act of the gate slamming and many times help protect against the resulting stress fractures and gate failure. Our gate stop is included with every walk and drive gate.

# PRIVACY STYLES | OKLAHOMA SOLID

**The Oklahoma Style** is the most commonly sold vinyl fence style for its diverse applications and maximum privacy. These sections are manufactured with our full privacy interlocking tongue & groove board and heavy duty 2" x 6" steel reinforced bottom rail. We offer the Oklahoma fence and matching gate in scalloped and crowned designs.

#### The Oklahoma Privacy styles are available in heights ranging from 3 to 8 feet.



OKLAHOMA |



OKLAHOMA with OKLAHOMA TOPPER



| OKLAHOMA with DIAGONAL MINI LATTICE TOPPER | 2 Tone



| OKLAHOMA with SQUARE MINI LATTICE TOPPER |



| OKLAHOMA DELUXE DIAGONAL LATTICE and a CROWNED WALK GATE |



OKLAHOMA with OPEN SPINDLE



| OKLAHOMA with OLD ENGLISH LATTICE | 1 1/2' Topper



| OKLAHOMA with CLOSED SPINDLE TOPPER |



| OKLAHOMA with SCALLOPED OPEN SPINDLE TOPPER | 2 Tone



| OKLAHOMA with STEPPED SPINDLE TOPPER |

#### SEMI-PRIVACY STYLES | SOUTH DAKOTA

**Semi-Privacy Styles** allow light and air to pass through the fence and give your yard an open, yet private feel. Our South Dakota and Colorado Styles can stand on their own, or with one of our topper designs.

#### The Semi-Privacy styles are available in heights ranging from 3 to 8 feet.



| SOUTH DAKOTA | 2 Tone



| SOUTH DAKOTA with SCALLOPED OPEN SPINDLE TOPPER |



# **SEMI-PRIVACY STYLES** | COLORADO

Semi-Privacy Styles allow light and air to pass through the fence and give your yard an open yet private feel. Our South Dakota and Colorado Styles can stand on their own, or with one of our topper designs.

#### The Colorado Privacy styles are available in heights ranging from 3 to 8 feet.





| COLORADO with MINI SQUARE LATTICE TOPPER | 2 Tone



| COLORADO with MINI DIAGONAL LATTICE TOPPER



| COLORADO with CLOSED SPINDLE TOPPER | 2 Tone

#### **SEMI-PRIVACY STYLES | ADDITIONAL**



| SOUTH DAKOTA with MINI DIAGONAL LATTICE |



| TEXAS | Not available in Gray or Cedar Grain



| CALIFORNIA | Not available in Gray or Cedar Grain



DELUXE DIAGONAL LATTICE Not available in Gray or Cedar Grain

#### WOOD GRAIN AND COLOR FENCES

**Our Wood Grain Vinyl** Fence is unlike any other PVC fence on the market today! We offer an extensive line of Wood Grain fence styles and gates to satisfy your rear and front yard as well as pool enclosure fence needs. We have developed this product to look like natural wood, with the low maintenance advantages of vinyl. Through advancements in vinyl and acrylic materials, our Wood Grain Vinyl Fence line will last and outperform that of wood and other similar vinyl fence products well into the future. See for yourself how our products will surpass other composite and painted products on the market.



OKLAHOMA with MINI DIAGONAL LATTICE



CYPRESS with CLOSED SPINDLE



OKLAHOMA TAN AND CEDAR



OKLAHOMA SANDSTONE



OKLAHOMA CYPRESS



| CYPRESS with CLOSED SPINDLE with BLACK ACCENT |



| OKLAHOMA CEDAR GRAIN |



| CEDAR GRAIN POST with ALUMINUM FENCE

#### **TOPPER STYLES** | Can be used with any Privacy and Semi-Privacy styles.




| MINI DIAGONAL LATTICE | Not available in Gray



| DELUXE DIAGONAL LATTICE | Not available in Gray or Cedar Grain



OPEN SPINDLE



 $\mid \mbox{MINI SQUARE LATTICE} \mid \mbox{Not available in Gray or Cedar Grain}$ 


CROWN DIAGONAL MINI LATTICE




| SCALLOPED DIAGONAL MINI LATTICE | Not available in Gray



| SCALLOPED OPEN SPINDLE |



| OLD ENGLISH | Not available in Cedar Grain



| CROWN OPEN SPINDLE |



| STEPPED OPEN SPINDLE |

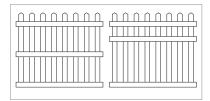
#### PICKET STYLES | ILLINOIS

We offer our Picket styles in heights ranging from 2 to 6 feet.

**The Illinois** section comes standard 2" spaced but can be modified with narrower spacing for pool enclosures, or made wider if necessary. We offer the Illinois fence and matching gate in straight, scalloped, stepped and crown designs.



ILLINOIS SCALLOPED



5 1/2' High and up fencing get a Middle Rail or a High Middle Rail.



| ILLINOIS |



ILLINOIS

#### PICKET STYLES | ARIZONA

**The Arizona** in the Illinois family offers a rustic design that is available with both rows of spindles being straight or one row scalloped or crowned. It's up to you, we build to please.



 $\mid$  ARIZONA STRAIGHT TOP & BOTTOM PICKETS  $\mid$ 



| ARIZONA STRAIGHT TOP & SCALLOPED BOTTOM |

#### **PICKET STYLES | ARKANSAS**

**The Arkansas** is much like the Kansas railing except it comes in heights of 3' to 6' and your choice of picket spacing of 1",  $1 \frac{1}{2}$ ",  $1 \frac{3}{4}$ ", 2", 3" and 4" giving you an array of options to suit your wants and/or needs.



 $| \ \ \mathsf{ARKANSAS} \ \ \mathsf{T-RAIL} \ \mathsf{TOP} \ | \\ \mathsf{T-RAIL} \ \mathsf{TOPS} \ \mathsf{not} \ \mathsf{available} \ \mathsf{in} \ \mathsf{Gray} \ \mathsf{or} \ \mathsf{Cedar} \ \mathsf{Grain}$ 



ARKANSAS RADIUS

#### PICKET STYLES | SOUTH CAROLINA

**The South Carolina** section comes standard 2" spaced but can be modified with narrower spacing for pool enclosures, or made wider if necessary. We offer the South Carolina fence and matching gate in straight, scalloped and crowned designs.



| SOUTH CAROLINA |



| SOUTH CAROLINA SCALLOPED |



| SOUTH CAROLINA SCALLOPED & CROWNED 2 TONE |

#### PICKET STYLES | NORTH CAROLINA

**The North Carolina** section comes standard 2" spaced but can be modified with narrower spacing for pool enclosures or wider if necessary. We offer the North Carolina fence and matching gate in straight, scalloped and crowned designs.



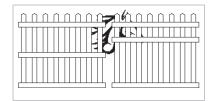
| NORTH CAROLINA |



| NORTH CAROLINA SCALLOPED DOUBLE GATE [Single Scallop] |



| NORTH CAROLINA SCALLOPED |



5' High and up fencing get a Middle Rail or a High Middle Rail.

#### PICKET STYLES | ADDITIONAL



CONNECTICUT



ALABAMA



| WASHINGTON | Only available in White



| LOUISIANA SCALLOPED |

#### POST & RAIL |


**Our Post & Rail** is an affordable option for dividing large properties, great along roadways, and as a corral for horses and livestock. Post & Rail styles are available in 2-Rail, 3-Rail, and 4-Rail fencing.



| STANDARD POST & RAIL with added WELDED WIRE | Offered in 2 – 4 horizontal rails



 $\mid$  CROSS BUCK  $\mid$  Offered in 2 – 3 horizontal rails



| DIAMOND POST & RAIL | Offered in 2 – 4 horizontal rails Not available in Gray or Cedar Grain

#### **GATES**

**Interstate's Gates** Our gates are known in the fence industry as being one of, if not the strongest PVC gate made. Our patented welded gate profile is square rather than rectangle, which makes it structurally stronger. The wall of the profile is doubled, serving two purposes. First is that it is twice the surface to be welded for double the strength. Second is the gate hardware is secured into two walls rather than just one wall of PVC. All gates include our patented Positive Gate Stop to help protect the gate and latch in case of a hard slam. Be sure to always leave your gates closed. Please ask the sales representative at your home to show you the sample gate corner and ask other companies to show you their gate.



OKLAHOMA with CLOSED SPINDLE GATE |



| ILLINOIS SCALLOPED DOUBLE DRIVE GATE [Single Scallop] |



| OKLAHOMA with SCALLOPED OPEN SPINDLE [Each Leaf Scalloped] | 2 Tone



| SOUTH DAKOTA DOUBLE DRIVE GATE [Single Scallop] |



| ILLINOIS SCALLOPED WALK GATE |



OKLAHOMA with MINI DIAGONAL LATTICE DOUBLE DRIVE GATE with SINGLE SCALLOP

# Harded By Double-walled Harded By Double-walled Our positive gate stop

| INSIDE OF PATENTED GATE FRAME |

# RAILINGS & PORCH POSTS | RAILING

Interstate's Railing Systems and Posts add safety to any deck, porch, or stairway, without sacrificing style and visual appeal.

T-Rail Tops are not available in Gray or Cedar Grain.



| KANSAS STANDARD TOP | Available in Cedar Grain



| RICHMOND STANDARD TOP |



| MADISON STANDARD TOP |




KANSAS with T-RAIL



| KINZER T-RAIL TOP with KINZER NEWEL POSTS |


# RAILINGS & PORCH POSTS | SPINDLES



# RAILINGS & PORCH POSTS | NEWEL POSTS

Interstate's Railing Systems and Posts add safety to any deck, porch, or stairway, without sacrificing style and visual appeal.

T-Rail Tops are not available in Gray or Cedar Grain.



| MADISON T-RAIL TOP with MADISON NEWEL & PORCH POSTS |



| RICHMOND T-RAIL TOP & ROUND COLUMNS |



| KINZER T-RAIL TOP with KINZER PORCH POSTS |



KANSAS with 2 X 3 1/2 RAIL

# RAILINGS & PORCH POSTS | NEWEL POSTS



| RECESSED | | KINZER |



MADISON

As a standard, all railings are spaced slightly less than 31/2"; custom spacing is available.

Posts and Spindles are available in White, Tan and Adobe. Adobe is a Special Order.



#### ARBORS |


**An Arbor** is a great addition to any entranceway and can accent your fence or can stand on their own. Our Arbors are offered with both diagonal and square lattice side panels as well as custom side panel designs. Arbors are structurally strong enough to hang a walk gate and can be custom built to fit most gate openings. Available in stock sizes of 3′, 4′ and 5′ wide. As our standard, our Arbors are built with two heavy duty posts.



| DELUXE ARBOR STANDARD MINI LATTICE |




DELUXE ARBOR UPGRADED — DELUXE LATTICE 2 TONE




| CROWNED ARBOR |



ARBOR with CUSTOM SIDES and EXTRA COLLAR ACCENT



| ARCH FOR GATE OPENING |



| STANDARD PERGOLA IN SANDSTONE & ADOBE |

#### PERGOLAS |

A Pergola is a great addition to any entranceway and can accent your fence or can stand on its own. Our Pergolas are offered with both diagonal and square lattice side panels as well as custom side panel designs. Pergolas are structurally strong enough to hang a walk gate and can be custom built to fit most gate openings. Available in stock sizes of 3′, 4′ and 5′ wide. As our standard, our Pergolas are built with two heavy duty posts.



PERGOLA STANDARD



| PERGOLA CUSTOM SIZE — 2 TONE |



| LARGE PERGOLA with ROUND COLUMNS [Curtains not included] |



| PERGOLA with DOUBLED-UP ROUND COLUMNS |



| PERGOLA FREE STANDING with RECESSED POSTS |



| PERGOLA FREE STANDING |



| PERGOLA EXTRA LARGE with MIDDLE POSTS |



 $\mid$  PERGOLA CUSTOM — 6.5" POSTS  $\mid$ 

#### CUSTOM | SWEEPS • BENDS • RADIUS • DECO RAILING • CAP RAIL

**Interstate Custom Products** Put the finishing touches on designing your fence with a customized panel. Whether you have custom height or width needs, a space that transitions from one height to another, or just want to add a little flair, pick a style you love and let us build you the perfect custom fence.



| TAPPERED 2 RAIL SECTION |



| SCALLOPED TOP RAIL |



| S- SWEPT TWO RAIL SECTION |



| CROWNED TOP RAIL — 2 TONE |



| SCALLOPED TOP RAIL & SPINDLES — 2 TONE |



| SLOPE SWEPT with DELUXE DIAGONAL LATTICE |



| SOUTH CAROLINA SCALLOPED CROWN WAVE | 2 Tone



| SWEPT SPINDLE with STRAIGHT TOP RAIL |



| SWEPT TOP RAIL |



| ILLINOIS RADIUS — 4' RADIUS/1/4 OF AN 8' CIRCLE |



| SCALLOPED TOP, MID-RAIL & SPINDLES |



| SOUTH DAKOTA CUSTOM SPACE with MINI DIAGONAL LATTICE |



 $\mid$  SANDSTONE OKLAHOMA with CROWNED OPEN SPINDLE and TAN FRAMEWORK  $\mid$  2 Tone

#### **HARDWARE**

All of our hardware is available in White or Black, to match any of our fence colors. We also carry select items in Copper to complement our Cedar Grain color.





STAINLESS STEEL | LATCH |



DROP ROD



| HANDLE |



| KEY LATCH |



MAGNA LATCH

#### **POST CAPS**



NEW ENGLAND



BALL



| FEDERATION | Not available Gray



| SOLAR 4 BULB | White, Tan, Adobe and Copper Adobe Special Order



| GOTHIC |



| HORSEHEAD | White and Tan only



TRADITIONAL



| FLOWER POT | White, Tan and Adobe only.

#### **DECORATIVE UPGRADES**

We welcome you to add something different to your fence to make that curb appeal even more appealing. We have plant hangers that can hang from a post, as well as ones that hang from privacy or semi-privacy sections (without toppers). The Deco Rail adds a bit more depth to the look of the fence. Fence Certs come in many styles, as well as any letter initial to represent the family name.



| DECO RAIL | White only



| PLANT HANGER |



